


MERLIN[®]Plus COMMUNICATIONS SYSTEM Release 1

Customization Chart



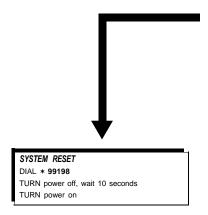
How to Use This CUSTOMIZATION CHART

Follow this chart to perform all of your administration procedures. More detailed instructions are included in Section 5, "Reference," of the *MERLIN® Plus System Manual.* If you have any problems or questions please call the *MERLIN System Hotline:* 1-800-628-2888.

© 1988 AT&T All Rights Reserved Printed in USA

MERLIN is a registered trademark of AT&T.

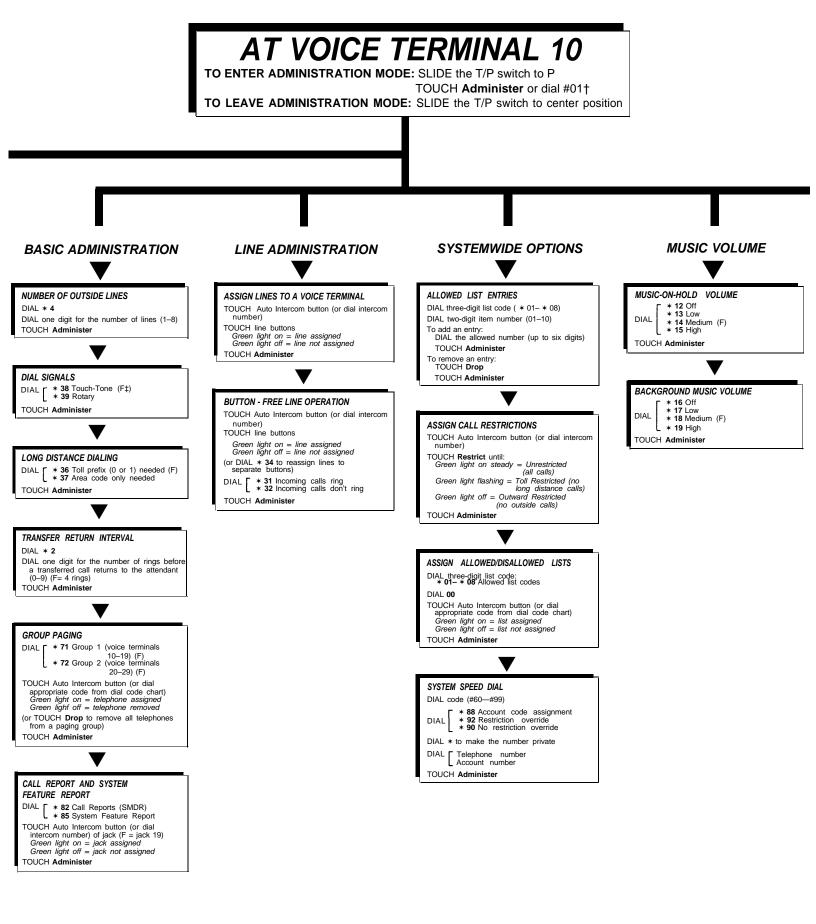
Issue 1 November, 1988



DIAL CODE CHART

INTERCOM NUMBER	DIAL CODE	INTERCOM NUMBER	DIAL CODE
10	#22	20	#03
11	#21	21	#04
12	#20	22	#05
13	#19	23	#06
14	#18	24	#07
15	#17	25	#08
16	#16	26	#09
17	#15	27	#10
18	#14	28	#11
19	#13	29	#12

If you do not have an Auto Intercom button for all of the voice terminals in your system, use this dial code chart when instructed to do so in these administration procedures.



† If you are using a 10-button voice terminal for administration, dial #01 in place of touching Administer when following these procedures.

‡ F=Factory setting.

