
VEHICLE DISMANTLING MANUAL

2000



Corvette



GMP/00-Y-ELV

Cautions

Provide additional support when a vehicle is on a hoist in the following ways:

- Before removing parts, support the opposite end. This helps prevent the vehicle from slipping off.
- Before removing major components, chain the vehicle frame to the hoist pads at the same end as the removal. This helps avoid a tip-off.

Disconnect the battery prior to fluid removal and dismantling in order to reduce risk of fire and personal injury.

Always wear safety goggles when working with fuel in order to protect the eyes from splash.

Gasoline or gasoline vapors are highly flammable. A fire could occur if an ignition source is present. Never drain or store gasoline or diesel fuel in an open container, due to the possibility of fire or explosion. Have a dry chemical (Class B) fire extinguisher nearby.

Relieve the fuel system pressure before dismantling fuel system components in order to reduce the risk of fire and personal injury.

Drain the fuel from the complete system, including injector nozzle(s), the fuel pump, all fuel pipes, and the fuel tank. Draining the fuel will reduce the risk of fire and personal injury.

Provide proper ventilation when working with fuel in enclosed areas where fuel vapors can collect. The lack of adequate ventilation may result in personal injury.

This vehicle has a Supplemental Inflatable Restraint (SIR), "airbag" system. When performing disassembly on or near the SIR components or the SIR wiring, refer to cautions below. Failure to follow the cautions could cause airbag deployment or personal injury.

- Be careful when handling a SIR sensor. Do not strike or jolt a SIR sensor.
- Do not carry the inflator module by the wires or connector on the inflator module.
- Make sure the airbag opening points away from you.
- When storing an undeployed inflator module, make sure the airbag opening points away from the surface on which the inflator module rests.
- Provide free space for the airbag to expand in case of an accidental deployment.

Follow all applicable local laws and ordinances while performing procedures and processes related to these activities.

The specifications and designs described herein are believed to be correct as of the time this book was approved for printing.

Table of Contents

| Section | <u>Page No.</u> |
|-----------------|-----------------|
| Introduction | 1 |
| Activity Area 0 | 3 |
| Activity Area 1 | 4 |
| Activity Area 2 | 6 |
| Activity Area 3 | 8 |
| Activity Area 4 | 10 |
| Activity Area 5 | 12 |
| Activity Area 6 | 14 |
| Activity Area 7 | 16 |

This Page Intentionally Left Blank

INTRODUCTION

This manual contains dismantling data for the following vehicles:

| MODEL YEAR | MAKE | MODEL | VARIANT | ENGINE | TRANSMISSION |
|-------------------|-----------|----------|-------------|---------|--------------|
| 2000 | Chevrolet | Corvette | Coupe | 5.7L V8 | 6M/4L60E |
| 2000 | Chevrolet | Corvette | Convertible | 5.7L V8 | 6M/4L60E |

This Page Intentionally Left Blank



Dismantling Manual 2000 Chevrolet Corvette Activity Area 0 -- Pretreatment

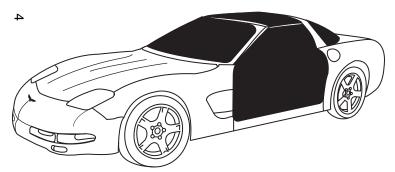


Area: Pretreatment Model: Corvette

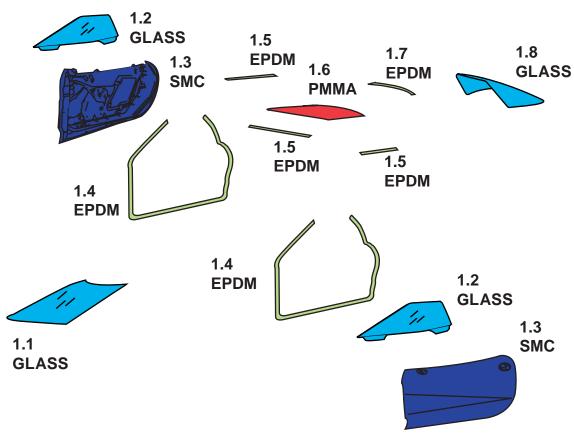
| Activity Ref Area # | Part Name | Material | Qty | Total Volume or Weight |
|---------------------|-------------------------|--------------------------|-----|---------------------------|
| 0.1 | Engine oil | Oil | Qiy | 5.20 L |
| 0.1 | Engine oil filter | Multiple | 4 | 0.42 kg |
| | • | | ı | |
| 0.2 | Transmission oil | Oil | | 7.80 L |
| 0.3 | Refrigerant 134A | Refrigerant 134 | | 0.31 kg |
| 0.4 | Fuel tank | PE | 2 | 10.86 kg |
| 0.4 | Fuel tank isolator | PUR | 1 | 0.34 kg |
| 0.4 | Fuel filler neck insert | PA-66 | 1 | 0.24 kg |
| 0.4 | Fuel tank tube | PA-6 | 1 | 0.20 kg |
| 0.5 | Coolant | Coolant | | 6.80 L |
| 0.6 | Steering oil | Oil | | 0.42 L |
| 0.7 | Brake fluid | Oil | | 0.50 L |
| 0.8 | Battery | Multiple, including lead | 1 | 16.52 kg |
| 0.9 | Wheel weights | Lead | 8 | 0.14 kg |
| 0.10 | Driver side air bag | Multiple | 1 | 1.53 kg |
| 0.10 | Passenger air bag | Multiple | 1 | 3.95 kg |
| 0.11 | Rear tire | EPDM | 2 | 30.57 kg |
| 0.11 | Front tire | EPDM | 2 | 27.12 kg |


Information & Comments:

Total Volume or Weight = single part material multiplied by the quantity.



2000 CORVETTE ACTIVITY AREA 1 DOORS AND GLAZING







2000 Chevrolet Corvette Activity Area 1 -- Doors and Glazing

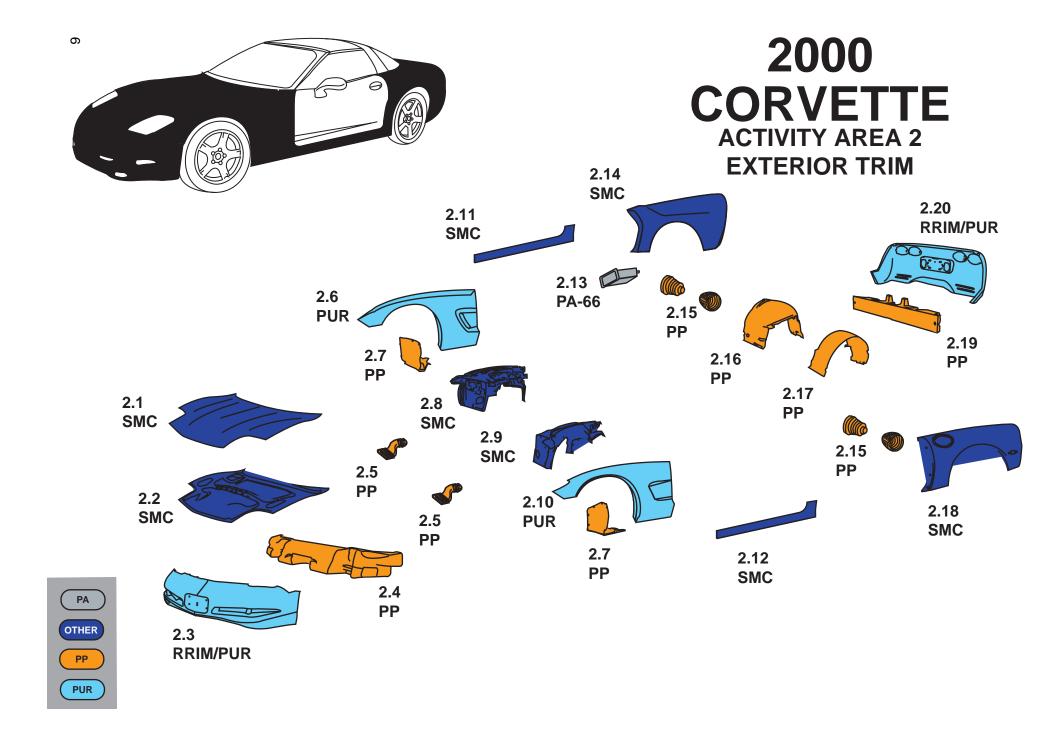


Area: Doors and Glazing Model: Corvette

| Activity Ref Area # | Part Name | Material | Qty | Total Material Weight (kg) |
|---------------------|----------------------------------|----------|-----|-------------------------------|
| 1.1 | Windshield | Glass | 1 | 16.37 |
| 1.2 | Front door window, Ih, rh | Glass | 2 | 8.48 |
| 1.3 | Front door, lh, rh | SMC | 2 | 12.42 |
| 1.4 | Front door weatherstrip | EPDM | 2 | 0.56 |
| 1.5 | Sun roof panel weatherstrip | EPDM | 3 | 0.79 |
| 1.6 | Sun roof panel | РММА | 1 | 3.50 |
| 1.7 | Sun roof panel rear weatherstrip | EPDM | 1 | 1.15 |
| 1.8 | Back window | Glass | 1 | 11.40 |

Information & Comments:

Total Material Weight = weight of single material multiplied by the quantity.





2000 Chevrolet Corvette Activity Area 2 -- Exterior Trim

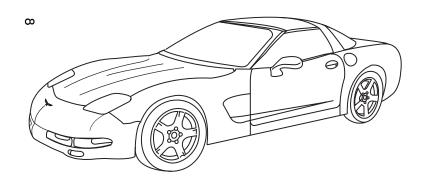


Area: Exterior Trim Model: Corvette

| Activity Ref Area # | Part Name | Material | Qty | Total Material Weight (kg) |
|---------------------|------------------------------|----------|-----|-------------------------------|
| 2.1 | Hood | SMC | 1 | 8.63 |
| 2.2 | Hood substrate | SMC | 1 | 5.16 |
| 2.3 | Front bumper fascia | RRIM/PUR | 1 | 6.74 |
| 2.4 | Front bumper energy absorber | PP | 1 | 1.27 |
| 2.5 | Fender liner duct | PP | 2 | 0.39 |
| 2.6 | Front fender, right | PUR | 1 | 3.16 |
| 2.7 | Fender liner insert | PP | 2 | 0.56 |
| 2.8 | Front fender liner, right | SMC | 1 | 3.34 |
| 2.9 | Front fender liner, left | SMC | 1 | 3.16 |
| 2.10 | Front fender, left | PUR | 1 | 3.11 |
| 2.11 | Right rocker panel | SMC | 1 | 4.09 |
| 2.12 | Left rocker panel | SMC | 1 | 3.73 |
| 2.13 | Charcoal canister housing | PA-66 | 1 | 0.43 |
| 2.14 | Quarter panel, right rear | SMC | 1 | 2.82 |
| 2.15 | Axle assembly boot, lh, rh | PP | 4 | 4.32 |
| 2.16 | Wheel liner, right rear | PP | 1 | 1.14 |
| 2.17 | Wheel liner, left rear | PP | 1 | 1.07 |
| 2.18 | Quarter panel, left rear | SMC | 1 | 2.72 |
| 2.19 | Rear bumper energy absorber | PP | 1 | 2.90 |
| 2.20 | Rear bumper fascia | RRIM/PUR | 1 | 8.24 |

Information & Comments:

Total Material Weight = weight of single material multiplied by the quantity.



2000 CORVETTE ACTIVITY AREA 3 INSTRUMENT PANEL




Dismantling Manual 2000 Chevrolet Corvette



Activity Area 3 -- Instrument Panel

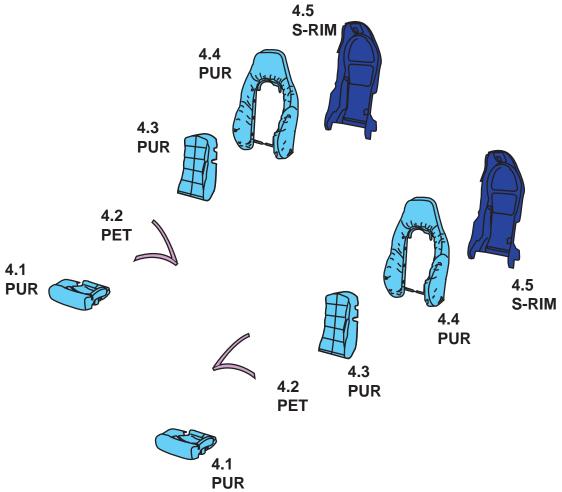
Area: Instrument Panel Model: Corvette

| | | | | Total Material |
|---------------------|-----------|----------|-----|----------------|
| Activity Ref Area # | Part Name | Material | Qty | Weight (kg) |



2000 CORVETTE

ACTIVITY AREA 4
SEATING



OTHER







Dismantling Manual 2000 Chevrolet Corvette Activity Area 4 -- Seating




Area: Seating Model: Corvette

| Activity Ref Area # | Part Name | Material | | Total Material Weight (kg) |
|---------------------|---------------------------------|----------|---|-------------------------------|
| 4.1 | Front seat foam, lower, lh, rh | PUR | 2 | 1.26 |
| 4.2 | Front seat belt webbing | PET | 2 | 0.30 |
| 4.3 | Front seat foam, center, lh, rh | PUR | 2 | 1.18 |
| 4.4 | Front seat foam, upper, Ih, rh | PUR | 2 | 1.64 |
| 4.5 | Front seat frame | S-RIM | 2 | 2.40 |

Information & Comments:

Total Material Weight = weight of single material multiplied by the quantity.



2000 CORVETTE ACTIVITY AREA 5 INTERIOR TRIM



2000 Chevrolet Corvette Activity Area 5 -- Interior Trim



Area: Interior Trim Model: Corvette


| | | | | Total Material |
|---------------------|-----------|----------|-----|----------------|
| Activity Ref Area # | Part Name | Material | Qty | Weight (kg) |

PP

PE

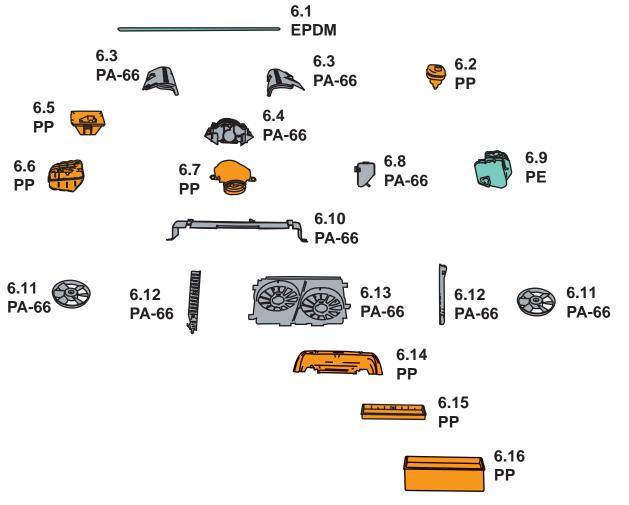
EPDM

PA-66



2000 CORVETTE

ACTIVITY AREA 6
ENGINE COMPARTMENT





2000 Chevrolet Corvette Activity Area 6 -- Engine Compartment




Area: Engine Compartment Model: Corvette

| Activity Ref Area # | Don't Name | Matarial | Ot. | Total Material |
|---------------------|-------------------------------|----------|-----|----------------|
| ACTIVITY RELATED # | Part Name | Material | Qty | Weight (kg) |
| 6.1 | Hood weatherstrip | EPDM | 1 | 0.34 |
| 6.2 | Master cylinder reservoir | PP | 1 | 0.15 |
| 6.3 | Valve cover shield | PA-66 | 2 | 0.64 |
| 6.4 | Intake manifold | PA-66 | 1 | 3.64 |
| 6.5 | Battery tray | PP | 1 | 0.43 |
| 6.6 | Coolant reservoir | PP | 1 | 1.31 |
| 6.7 | Air cleaner tube | PP | 1 | 0.36 |
| 6.8 | Power steering pump reservoir | PA-66 | 1 | 0.24 |
| 6.9 | Washer fluid reservoir | PE | 1 | 0.63 |
| 6.10 | Radiator bracket | PA-66 | 1 | 0.82 |
| 6.11 | Radiator cooling fan | PA-66 | 2 | 0.86 |
| 6.12 | Radiator tank | PA-66 | 2 | 0.62 |
| 6.13 | Radiator cooling fan frame | PA-66 | 1 | 1.54 |
| 6.14 | Air cleaner cover | PP | 1 | 0.86 |
| 6.15 | Air cleaner frame | PP | 1 | 0.29 |
| 6.16 | Air cleaner housing, lower | PP | 1 | 0.50 |

Information & Comments:

Total Material Weight = weight of single material multiplied by the quantity.



2000 CORVETTE ACTIVITY AREA 7 LOAD SPACE



2000 Chevrolet Corvette Activity Area 7 -- Load Space



Area: Load Space Model: Corvette

| | | | | Total Material |
|---------------------|-----------|----------|-----|----------------|
| Activity Ref Area # | Part Name | Material | Qty | Weight (kg) |

VEHICLE

DISMANTLING MANUAL

2000





Printed January 2000