

Beverage Holder Owner's Manual

Introduction

Thank you for purchasing this Honda accessory.

Please read this Owner's Manual carefully before using the beverage holder, and keep this manual in the glove box for future reference.

This product is designed to be used exclusively on a Honda CIVIC. Honda is not responsible if the unit is used for any other intended purpose.

This Owner's Manual should be considered a permanent part of the vehicle. It should remain with the vehicle at all times and stay with the vehicle when sold.

SYMBOLS

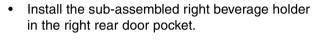
If instructions are preceded by the following symbols, they will give helpful advice or information.

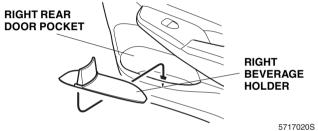
- Gives advice to prevent damage to the product.
- Gives advice to handle emergency situation.

Gives helpful information or instructions to be followed in using the product.

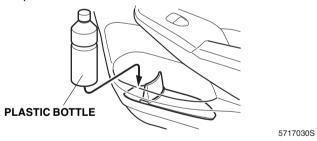
© 2005 American Honda Motor Co., Inc. - All Rights Reserved.

Installation





• Place a plastic bottle in the right rear door pocket.



• Install the left beverage holder in the same manner.

Liquid can spill from the door pocket beverage holders when you close the doors. Be careful that a spilled liquid that is very hot can scald you or your passengers.

© 2005 American Honda Motor Co., Inc. - All Rights Reserved.



08U31-SNA-1000-81

© 2005 American Honda Motor Co., Inc - All Rights Reserved.

Printed in Japan