

### **Telecommunication Peripheral Products**


# Technical Practice

VE-1, VE-2, VF-3

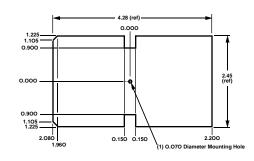
**Plastic Enclosures** June 2, 1997

## **Standard Enclosures for Custom Equipment**

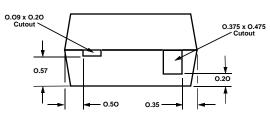
Model VE-1



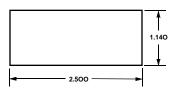
**Recommended Circuit Board Dimensions** 



Rear View of the VE-1




#### **Recommended End Panel Dimensions**

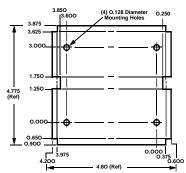


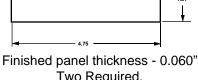
Finished panel thickness - 0.060" One Required.

Model VE-2



#### **Recommended Circuit Board and End Panel Dimensions**

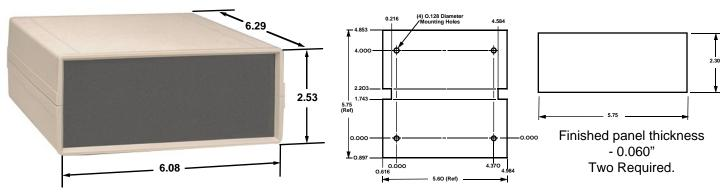




Two Required.

Model VE-3

#### **Recommended Circuit Board and End Panel Dimensions**



Product Support Line...(715) 386-8666

Fax Back Line...(715) 386-4345

Due to the dynamic nature of the product design, the information contained in this document is subject to change without notice. Viking Electronics, its affiliates and/or subsidiaries assume no responsibility for errors and/or omissions contained in this information. Revisions of this document or new editions of it may be issued to incorporate such changes.